

Build A Strong Fretboard Understanding 2/5

Root	Minor 2nd	Major 2nd	Minor 3rd	Major 3rd	Perfect 4th	Tritone	Perfect 5th	Minor 6th	Major 6th	Minor 7th	Major 7th	Octave
С	Db	D	Eb	E	F	F#	G	Ab	A	Bb	В	С
C#	D	D#	E	E#	F#	G	G#	A	A#	В	B#	C#
Db	Ebb	Eb	Fb	F	Gb	Abb	Ab	Bbb	Bb	Cb	С	Db
D	Eb	E	F	F#	G	Ab	A	Bb	В	С	C#	D
D#	E	E#	F#	F##	G#	A	A#	В	B#	C#	C##	D#
Eb	Fb	F	Gb	G	Ab	A	Bb	Cb	С	Db	D	Eb
E	F	F#	G	G#	A	Bb	В	С	C#	D	D#	E
F	Gb	G	Ab	A	Bb	В	С	Db	D	Eb	E	F
F#	G	G#	A	A#	В	С	C#	D	D#	E	E#	F#
Gb	Abb	Ab	Bbb	Bb	Cb	Dbb	Db	Ebb	Eb	Fb	F	Gb
G	Ab	A	Bb	В	С	Db	D	Eb	E	F	F#	G
G#	A	A#	В	B#	C#	D	D#	E	E#	F#	F##	G#
Ab	Bbb	Bb	Cb	С	Db	D	Eb	Fb	F	Gb	G	Ab
A	Bb	В	С	C#	D	Eb	E	F	F#	G	G#	A
A#	В	B#	C#	C##	D#	E	E#	F#	F##	G#	G##	A#
Bb	Cb	С	Db	D	Eb	E	F	Gb	G	Ab	A	Bb
в	С	C#	D	D#	E	F	F#	G	G#	A	A#	В

BecomeGreatAtGuitar.com

How To Organize Your Practice

This exercise is quite comprehensive, with many possible variations:

So, how should you practice this? It depends on your level and how much time you're willing to dedicate to it.

There are three main aspects: the string you're playing on, the key you're playing in, and the interval you want to practice.


Each of these options can involve a single or multiple choices. You can practice on a single string or multiple strings, in one key or multiple keys, within your practice session. Here's an overview of the possible combinations:


A Single String, in a Single Key, and just a Single Interval A Single String, in a Single Key, and cover Multiple Intervals A Single String, in Multiple Keys, and just a Single Interval Single String, Multiple Keys, Multiple Intervals Multiple Strings, Single Key, Single Interval Multiple Strings, Single Key, Multiple Intervals Multiple Strings, Multiple Keys, Single Interval Multiple Strings, Multiple Keys, Single Interval This is something you have to decide for yourself. But to give you some guidance, here's a rough guide for three different stages. Feel free to adapt this to your specific needs or ignore it completely.


Beginner Level


1.	Single String, Single Key, Single Interval
2.	Multiple Strings, Single Key, Single Interval
	Intermediate Level
1.	Single String, Single Key, Multiple Intervals
2.	Multiple Strings, Single Key, Multiple Intervals
3.	Single String, Multiple Keys, Single Interval
	Advanced Level
1.	Single String, Multiple Keys, Multiple Intervals
2.	Multiple Strings, Multiple Keys, Single Interval
3.	Multiple Strings, Multiple Keys, Multiple Intervals


A Seconds
















Α	
Ŕ	
















A	
Ŕ	














Α	
R	





.







Ŕ	

















B	





Α	
Ŕ	





Horizontal Intervals Ep.9 - Intro

